
# How to Use the Camera in the Underwater: A Comprehensive Guide for Beginners

Are you passionate about photography and want to explore the underwater world? If so, then this comprehensive guide is for you! Underwater photography is a fascinating and rewarding hobby that allows you to capture the beauty and wonder of the ocean. However, it can also be challenging, especially if you're a beginner.



### Explaining Underwater Photography: How To Use The Camera In The Underwater by Ayanna Gallow

↑ ↑ ↑ ↑ 4 out of 5

Language : English

File size : 1169 KB

Text-to-Speech : Enabled

Screen Reader : Supported

Enhanced typesetting : Enabled

Print length : 90 pages

Lending : Enabled



That's where this guide comes in. We'll cover everything you need to know about underwater photography, from choosing the right camera to capturing stunning images. So whether you're just starting out or you're looking to improve your skills, this guide has something for you.

#### **Choosing the Right Camera**

The first step to underwater photography is choosing the right camera.

There are many different cameras on the market, so it's important to do

your research and find one that meets your needs.

Here are a few things to consider when choosing an underwater camera:

- Waterproofness: The most important feature to consider is waterproofness. Make sure the camera you choose is rated for the depth you plan to dive.
- Image quality: Image quality is also important, especially if you plan to print your photos or share them online. Look for a camera with a high resolution and good low-light performance.
- Features: Some cameras come with additional features that can be helpful for underwater photography, such as a built-in flash or a wideangle lens.

Once you've considered these factors, you can start narrowing down your choices. There are many great underwater cameras on the market, so you're sure to find one that meets your needs.

#### **Basic Underwater Photography Techniques**

Once you have your camera, it's time to learn some basic underwater photography techniques.

Here are a few tips to get you started:

 Use natural light: Natural light is the best light for underwater photography. Try to shoot your photos during the day, when the sun is shining brightly.

- Get close to your subject: The closer you get to your subject, the better your photos will be. This is especially important for macro photography, which is the art of photographing small subjects.
- Use a wide-angle lens: A wide-angle lens will allow you to capture more of the underwater world in your photos.
- Use a flash: A flash can help to fill in shadows and improve the overall brightness of your photos.

With a little practice, you'll be able to master these basic techniques and start taking stunning underwater photos.

#### **Advanced Underwater Photography Techniques**

Once you've mastered the basics, you can start experimenting with more advanced underwater photography techniques.


Here are a few tips to help you get started:

- Use strobes: Strobes are underwater lights that can be used to improve the lighting in your photos. Strobes can be used to fill in shadows, create dramatic effects, or simply increase the overall brightness of your photos.
- Use a tripod: A tripod can help to stabilize your camera and prevent blurry photos. Tripods are especially useful for macro photography and night photography.
- Use filters: Filters can be used to change the color and contrast of your photos. Filters can be used to create a variety of effects, from subtle color corrections to dramatic black-and-white images.

With a little practice, you'll be able to master these advanced techniques and start taking truly amazing underwater photos.

Underwater photography is a fascinating and rewarding hobby that allows you to capture the beauty and wonder of the ocean. With a little practice, you'll be able to master the basic techniques and start taking stunning photos. And as you progress, you can start experimenting with more advanced techniques to take your photography to the next level.

So what are you waiting for? Grab your camera and start exploring the underwater world today!



### Explaining Underwater Photography: How To Use The Camera In The Underwater by Ayanna Gallow

↑ ↑ ↑ ↑ 4 out of 5

Language : English

File size : 1169 KB

Text-to-Speech : Enabled

Screen Reader : Supported


Enhanced typesetting : Enabled

Print length : 90 pages

Lending




: Enabled



## Ordinary Poetic Anthology of Culture, Immigration, Identity

Product Description This anthology is a celebration of the human experience in all its complexity. It brings together a diverse range of voices...



# **Unveiling the Enchanting World of Ernesto Nazareth's Brazilian Tangos**

A Musical Journey into the Heart of Brazil Step into the enchanting world of Ernesto Nazareth, a Brazilian composer whose captivating tangos...