
Duets for One Piano Four Hands

The Ultimate Guide to Playing Piano Duets

Piano duets are a beautiful and rewarding way to make music with others. They can be enjoyed by people of all ages and skill levels, and they offer a unique opportunity to develop your musical skills.



Famous & Fun Duets, Book 4: 6 Duets for One Piano,

Four Hands by Carol Matz

★★★★★ 4.7 out of 5
Language : English
File size : 5522 KB
Screen Reader: Supported

Print length : 32 pages



Duets for One Piano Four Hands is the most comprehensive guide to playing piano duets ever written. It includes everything you need to know, from choosing the right repertoire to practicing effectively. Whether you're a beginner or an experienced pianist, you'll find something to love in this book.

Choosing the Right Repertoire

The first step to playing piano duets is choosing the right repertoire. There are many factors to consider when choosing repertoire, including your skill level, the skill level of your partner, and the type of music you enjoy.

If you're a beginner, it's important to start with easy duets that will help you develop your basic skills. As you progress, you can gradually move on to more challenging repertoire.

It's also important to consider the skill level of your partner when choosing repertoire. If you're playing with a more experienced pianist, you'll want to choose duets that are challenging enough for both of you. If you're playing with a less experienced pianist, you'll want to choose duets that are within their reach.

Finally, it's important to choose repertoire that you enjoy. There are many different styles of piano duets to choose from, so you're sure to find something that you love.

Practicing Effectively

Once you've chosen the right repertoire, it's important to practice effectively. The best way to practice duets is to play with a partner. This will help you develop your timing and coordination, and it will also give you a chance to get feedback on your playing.

If you don't have a partner to practice with, you can also practice by yourself. However, it's important to be patient and persistent when practicing by yourself. It takes time to develop the skills necessary to play duets well.

Here are a few tips for practicing effectively:

 Start by practicing slowly and gradually increase your speed as you become more comfortable with the music.

- Focus on playing with good timing and coordination.
- Listen to your partner and make adjustments as needed.
- Don't be afraid to make mistakes. Everyone makes mistakes when they're learning to play duets.
- Be patient and persistent. It takes time to develop the skills necessary to play duets well.

Piano duets are a beautiful and rewarding way to make music with others. They can be enjoyed by people of all ages and skill levels, and they offer a unique opportunity to develop your musical skills.


Duets for One Piano Four Hands is the most comprehensive guide to playing piano duets ever written. It includes everything you need to know, from choosing the right repertoire to practicing effectively. Whether you're a beginner or an experienced pianist, you'll find something to love in this book.



Famous & Fun Duets, Book 4: 6 Duets for One Piano, Four Hands by Carol Matz


★★★★★ 4.7 out of 5
Language: English
File size: 5522 KB
Screen Reader: Supported
Print length: 32 pages





Ordinary Poetic Anthology of Culture, Immigration, Identity

Product Description This anthology is a celebration of the human experience in all its complexity. It brings together a diverse range of voices...



Unveiling the Enchanting World of Ernesto Nazareth's Brazilian Tangos

A Musical Journey into the Heart of Brazil Step into the enchanting world of Ernesto Nazareth, a Brazilian composer whose captivating tangos...