
Counterpoint: A Guide to Using It in Your Music

Counterpoint is a fundamental musical technique that can add depth, richness, and interest to your compositions. It is the art of combining two or more independent melodic lines in such a way that they create a harmonious and pleasing sound. Counterpoint is used in a wide variety of musical styles, from classical to jazz to popular music.



Counterpoint and How to Use It in Your Music by Katie Rios

🔶 🚖 🚖 🌟 🌟 4.2 c	out of 5
Language	: English
File size	: 6512 KB
Text-to-Speech	: Enabled
Screen Reader	: Supported
Enhanced typesetting	: Enabled
Word Wise	: Enabled
Print length	: 176 pages
Lending	: Enabled



The Basics of Counterpoint

The basic principle of counterpoint is that each melodic line should be independent, but should also work well with the other lines. The lines should not be too similar, or they will sound boring. They should also not be too different, or they will sound dissonant. The goal is to create a balance between independence and consonance. There are a number of different types of counterpoint, each with its own set of rules. The most common type of counterpoint is called "strict counterpoint." Strict counterpoint follows a set of strict rules that govern the relationship between the melodic lines. These rules include:

- The lines must be independent, but should also work well with each other.
- The lines should not be too similar, or they will sound boring.
- The lines should not be too different, or they will sound dissonant.
- The lines should move in different directions.
- The lines should not cross each other.

Strict counterpoint can be challenging to write, but it can also be very rewarding. By following the rules of strict counterpoint, you can create complex and beautiful musical textures that will add depth and interest to your compositions.

Using Counterpoint in Your Music

Counterpoint can be used in a variety of ways to add depth and interest to your music. Here are a few examples:

- You can use counterpoint to create a melody that is more interesting and complex than a single melodic line.
- You can use counterpoint to add harmony to a melody.
- You can use counterpoint to create a sense of depth and space in your music.


 You can use counterpoint to create a sense of movement and energy in your music.

Counterpoint is a versatile and powerful technique that can be used to add depth, richness, and interest to your compositions. By understanding the basics of counterpoint, you can begin to use it in your own music to create beautiful and complex musical textures.

Counterpoint is a fundamental musical technique that can add depth, richness, and interest to your compositions. By understanding the basics of counterpoint, you can begin to use it in your own music to create beautiful and complex musical textures.

If you are interested in learning more about counterpoint, there are a number of resources available online and in libraries. You can also find counterpoint lessons from a qualified music teacher.


With a little practice, you can master the art of counterpoint and add depth and beauty to your music.



Counterpoint and How to Use It in Your Music by Katie Rios


★★★★★ 4.2 0	out of 5
Language	: English
File size	: 6512 KB
Text-to-Speech	: Enabled
Screen Reader	: Supported
Enhanced typesetting	: Enabled
Word Wise	: Enabled
Print length	: 176 pages
Lending	: Enabled





Ordinary Poetic Anthology of Culture, Immigration, Identity

Product Description This anthology is a celebration of the human experience in all its complexity. It brings together a diverse range of voices...



Unveiling the Enchanting World of Ernesto Nazareth's Brazilian Tangos

A Musical Journey into the Heart of Brazil Step into the enchanting world of Ernesto Nazareth, a Brazilian composer whose captivating tangos...